WWW.PHIHONG.COM

PML065



65W 2"x4" Open Frame Medical Power Supply Series





Features

- 2x4" Footprint
- 5000 Meter Operating Altitude
- OVP, SCP and OCP
- $< 100 \mu A$ Touch Current
- Meets IEC 60601-1-2 Edition 4

Applications

• Medical

Safety Approvals

• ANSI/AAMI ES 60601-1

- **Mechanical Characteristics**
 - Length: 101.6mm (4in)
 - Width: 50.8mm (2in)

Output Specifications

- Low Cost
- Class B EMI
- Meets DOE Level VI
- Class II Design
- 2X MOPP
- IEC/EN 60601-1
- Height: 28.1mm (1.12in)
- Weight: 141g (4.97oz)

| Model | Output Voltage | Max Current | Output Power | Regulation | Ripple & Noise ¹ P-P(max) |
|------------|-------------------|----------------|-----------------|------------|---|
| PML065-120 | 12V | 5A | 60W | ±5% | 150mV |
| PML065-150 | 15V | 4.34A | 65W | ±5% | 150mV |
| PML065-180 | 18V | 3.62A | 65W | ±5% | 180mV |
| PML065-190 | 19V | 3.43A | 65W | ±5% | 190mV |
| PML065-240 | 24V | 2.71A | 65W | ±5% | 240mV |
| PML065-480 | 48V | 1.36A | 65W | ±5% | 480mV |

Notes: 1. 20 MHz bandwidth frequency oscilloscope and add a 0.1 μ F multilayer cap.and a Low ESR electrolytic cap. (10 μ F) at output connector terminals. (at nominal line voltage, full load)

Phihong is not responsible for any errors and reserves the right to make changes without notice. Please visit our website at <u>www.phihong.com/</u> for the most up-to-date specifications and contact information.

PML065 Characteristics

INPUT: AC Input Voltage Range 90 to 264VAC

AC Input Current 1.6A max

Leakage Current <0.1mA

AC Input Frequency 50-60Hz

AC Inrush Current 80A max/230VAC (cold start at 25°C, full load)

Input Power Saving \leq 0.21W at 230VAC, no load

OUTPUT: Efficiency ≥88% average at 115VAC & 230VAC

Over Voltage Protection V out 150%

Short Circuit Protection Auto-recovery after short-circuit fault being removed

Over Current Protection I out 180%

WWW.PHIHONG.COM

ENVIRONMENTAL:

Temperature Operation Non-operation Humidity Operating Storage

0 to $+50^{\circ}$ C -20 to +80°C 20% to 80% 10% to 90%

EMC

Complies with FCC Class B Part 18 Complies with CISPR 11 Class B Complies with IEC 60601-1-2 (Ed 4)

Dielectric Strength

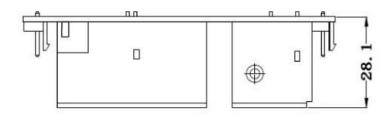
Cut off current 10mA Primary to secondary 4000VAC for 1min

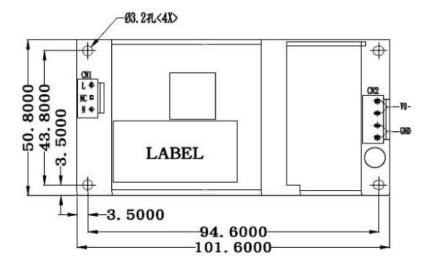
Insulation Resistance Primary to secondary 10M ohm for 500VDC

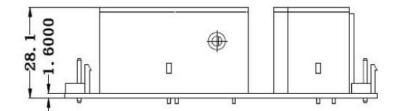
Input Connector GEH-OSWEGO 3961-03N2 equivalent to JST B2P3-VH Mating Connector: JST VAR-2

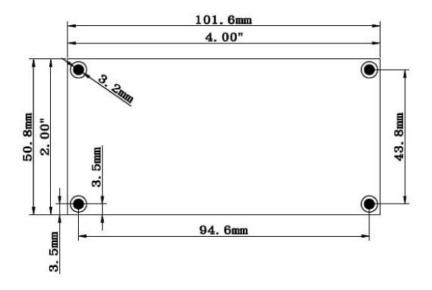
Output Connector GEH-OSWEGO 3961-04 equivalent to JST B4P-VH Mating Connector: JST VHR-4N

Dimension Diagram Unit: mm











INSTALLATION INSTRUCTION

Manufacturer: Phihong Technology Co., Ltd

Models: PML065-xxxyyy (where xxx = 120, 150, 180, 190, 240 or 480; yyy = any alphanumeric character or blank for marketing use only)

- 1. The switching power adapter is intended used for medical electrical equipment. There are not parts in this equipment, suitable for direct patient contact!
- Circuit diagrams, descriptions and component parts list will be made available only upon request when servicing is required. Please, contact the address below for related information.
 Phihong Technology Co., Ltd

No 568, Fuxing 3rd Rd., Guishan District, Taoyuan City 333 Taiwan

- 3. The classification of the equipment is:
 - Class II
 - No applied parts
 - Not AP or APG type
 - Protection class IPX0
 - Not intended for use in the presence of flammability anaesthetic mixture with air or with oxygen or nitrous oxide
 - Intended for continuous operation
- 4. Environmental conditions:

| | Temperature (°C) | 0 to +50°C |
|------------------------|----------------------------|----------------|
| Operation | Relative Humidity (%) | 10 to 90%RH |
| | Atmospheric Pressure (kPa) | 540 to 1060hPa |
| Storage/Transportation | Temperature (°C) | -20 to +80°C |
| | Relative Humidity (%) | 20 to 80%RH |

5. The equipment has not been evaluated according to IEC60601-1-2. The EMC assessment shall be conducted for the end system configuration.



6. Input Rating: 100-240Vac, 50-60Hz, 1.6-0.7A

Output Rating:

| <u></u> | | | |
|------------|-------------|-------------|------|
| Model | O/P Voltage | O/P Current | Watt |
| PML065-120 | 12V | 5A | 60W |
| PML065-150 | 15V | 4.34A | 65W |
| PML065-180 | 18V | 3.62A | 65W |
| PML065-190 | 19V | 3.43A | 65W |
| PML065-240 | 24V | 2.71A | 65W |
| PML065-480 | 48V | 1.36A | 65W |

- A certified power supply cord set has to be used with this equipment. The relevant national installation and/or equipment regulations shall be considered. The power cord set shall have a power supply cord with conductors providing a cross-sectional area of 2G, 0.75mm² minimum.
- 8. Any inspection and maintenance tasks must be carried out only by authorized by the manufacturer service personnel.
- 9. "WARNING": Do not modify this equipment without authorization of the manufacturer."
- 10. "Do not dispose this product in the household waste, please, follow the respective national law for proper disposal."
- 11. "WARNING": Do not open this equipment without authorization of the manufacturer.
- 12. The equipment provided with one fuse (F1) on line conductor, fuse rated T3.15AL, 250Vac, size 8.5 x 8.5 x 4 mm.