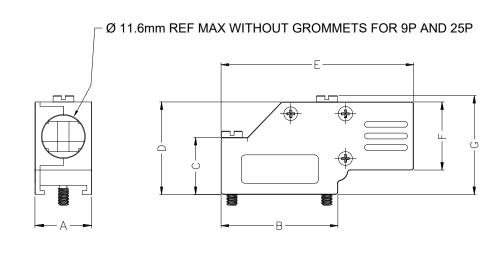
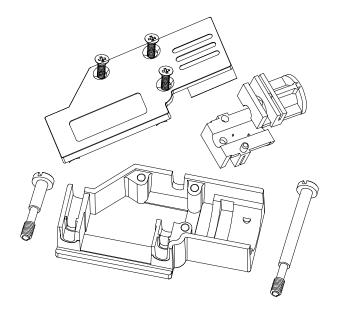
DESCRIPTION: D-SUB BACKSHELL - RIGHT ANGLE - 9 & 25 POSITION





DIMENSIONS								
SIZE		A±1.20 ±0.047	B _{±0.047}	C _{±0.031}	D _{±0.031}	E±0.80 ±0.031	F ^{±0.80} _{±0.031}	G _{±0.031}
9	mm	15.00	30.80	15.00	24.40	50.80	18.00	26.20
	in.	0.59	1.21	0.59	0.96	2.00	0.71	1.03
25	mm	15.80	53.30	23.10	34.50	72.40	24.30	36.60
	in.	0.62	2.10	0.91	1.36	2.85	0.96	1.44

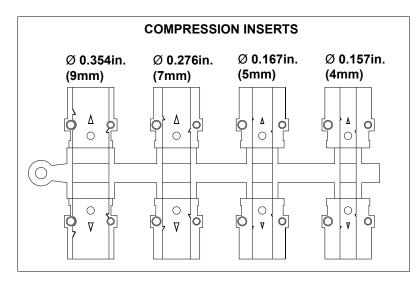
BACKSHELL KIT INCLUDES:

- (2) BACKSHELL HALVES
- (3) HOUSING SCREWS
- (1) 4-40 LONG FLAT HEAD SCREW
- (1) 4-40 SHORT FLAT HEAD SCREW
- (1) SET OF COMPRESSION INSERTS-VARIOUS SIZES (SEE DIAGRAM BELOW)

BACKSHELL MATERIAL: DIE CAST ZINC ALLOY, NICKEL PLATED

4-40 FLAT HEAD SCREWS: STEEL, ZINC PLATED HOUSING SCREWS: STEEL, ZINC PLATED COMPRESSION INSERT: ABS, UL RECOGNIZED

OPERATING TEMP: -40°C TO +120°C



ROHS COMPLIANT



THESE DRAWINGS AND SPECIFICATIONS ARE THE PROPERTY OF NorComp AND SHALL NOT BE REPRODUCED, COPIED OR USED AS THE BASIS FOR THE MANUFACTURE OR SALE OF A DRABATUS WITHOUT WRITTEN DESMISSION.

DRAWN: B. BRIDGES

DATE: 02/14/2018

UNITS = "AS SPECIFIED" DO NOT SCALE FROM DRAWING

NorComp

| SCALE: | SHEET OF | REV | NTS | 1 | 1 | 2

DWG NO. 962-YYY-030R121