TE Internal #: 2-406541-1

RJ45 Connectors, RJ45, Single Port, 1 x 1, RJ Type Jacks & Plugs, Standard Connector Contact Density, Jack, Shielded, Cat 5,

Inverted - Latch Up

View on TE.com >



Connectors > Modular Jacks & Plugs > RJ45 Connectors



Modular Jack & Plug Interface Type: RJ45

Port Configuration: Single Port
Port Matrix Configuration: 1 x 1

Modular Jacks & Plugs Products: RJ Type Jacks & Plugs

Connector Contact Density: Standard

Features

Product Type Features

Connector Product Type	Connector Assembly
Modular Jack & Plug Interface Type	RJ45
Modular Jacks & Plugs Products	RJ Type Jacks & Plugs
Modular Connector Style	Jack
Grounding Options	PCB and Panel Ground
Connector & Contact Terminates To	Printed Circuit Board

Configuration Features

Status Indicator Type	None
Panel Ground Location	Sides, Top
Number of PCB Ground Tabs	2
Number of Panel Ground Tabs	2
Port Configuration	Single Port
Port Matrix Configuration	1 x 1
Connector Contact Density	Standard
Number of Positions	8
Number of Loaded Positions	8
PCB Mount Orientation	Right Angle

Body Features

Shield Plating Finish	Satin
\mathcal{S}	



PCB Ground Tab Location	-3.43 mm[135 in]
Shield Plating Material	Nickel
Shield Material	Copper Alloy
Modular Jack Latch Orientation	Inverted - Latch Up
Connector Profile	Standard
Contact Features	
PCB Contact Termination Area Plating Material Finish	Matte
Contact Underplating Material	Nickel
PCB Contact Termination Area Plating Material	Tin
Contact Current Rating (Max)	.2 A, 1.5 A
Contact Mating Area Plating Material	Gold
Contact Base Material	Phosphor Bronze
Contact Mating Area Plating Material Thickness	.36 μm[15 μin]
Termination Features	
Termination Method to Printed Circuit Board	Through Hole - Solder
Termination Post & Tail Length	2.54 mm[.1 in]
Termination Post & Tail Length Mechanical Attachment	2.54 mm[.1 in]
	2.54 mm[.1 in] Without
Mechanical Attachment	
Mechanical Attachment Panel Mount Feature	Without
Mechanical Attachment Panel Mount Feature Connector Mounting Type	Without
Mechanical Attachment Panel Mount Feature Connector Mounting Type Housing Features	Without Panel Mount
Mechanical Attachment Panel Mount Feature Connector Mounting Type Housing Features Mating Entry Location	Without Panel Mount Side
Mechanical Attachment Panel Mount Feature Connector Mounting Type Housing Features Mating Entry Location Centerline (Pitch)	Without Panel Mount Side 1.02 mm[.04 in]
Mechanical Attachment Panel Mount Feature Connector Mounting Type Housing Features Mating Entry Location Centerline (Pitch) Housing Color	Without Panel Mount Side 1.02 mm[.04 in] Black
Mechanical Attachment Panel Mount Feature Connector Mounting Type Housing Features Mating Entry Location Centerline (Pitch) Housing Color Housing Material	Without Panel Mount Side 1.02 mm[.04 in] Black
Mechanical Attachment Panel Mount Feature Connector Mounting Type Housing Features Mating Entry Location Centerline (Pitch) Housing Color Housing Material Dimensions	Without Panel Mount Side 1.02 mm[.04 in] Black High Temperature Thermoplastic
Mechanical Attachment Panel Mount Feature Connector Mounting Type Housing Features Mating Entry Location Centerline (Pitch) Housing Color Housing Material Dimensions PCB Thickness (Recommended)	Without Panel Mount Side 1.02 mm[.04 in] Black High Temperature Thermoplastic 1.57 mm[.062 in]
Mechanical Attachment Panel Mount Feature Connector Mounting Type Housing Features Mating Entry Location Centerline (Pitch) Housing Color Housing Material Dimensions PCB Thickness (Recommended) Connector Height	Without Panel Mount Side 1.02 mm[.04 in] Black High Temperature Thermoplastic 1.57 mm[.062 in]
Mechanical Attachment Panel Mount Feature Connector Mounting Type Housing Features Mating Entry Location Centerline (Pitch) Housing Color Housing Material Dimensions PCB Thickness (Recommended) Connector Height Usage Conditions	Without Panel Mount Side 1.02 mm[.04 in] Black High Temperature Thermoplastic 1.57 mm[.062 in] 13.34 mm[.525 in]
Mechanical Attachment Panel Mount Feature Connector Mounting Type Housing Features Mating Entry Location Centerline (Pitch) Housing Color Housing Material Dimensions PCB Thickness (Recommended) Connector Height Usage Conditions Operating Temperature Range	Without Panel Mount Side 1.02 mm[.04 in] Black High Temperature Thermoplastic 1.57 mm[.062 in] 13.34 mm[.525 in]



Industry Standards

UL Flammability Rating	UL 94V-0	
Performance Category	Cat 5	
Packaging Features		
Packaging Quantity	441	
Packaging Method	Box & Tray, Tray	
Other		
Modular Jacks & Plugs Comment	Recommended applications: Fast Ethernet, 10Base-T Ethernet, and 10/100 Base-T Ethernet (Cat 5 on two pair 1/2, 3/6)., With	

kinked leg

Product Compliance

For compliance documentation, visit the product page on TE.com>

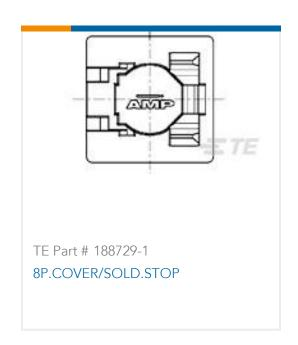
EU RoHS Directive 2011/65/EU	Compliant
EU ELV Directive 2000/53/EC	Compliant
China RoHS 2 Directive MIIT Order No 32, 2016	No Restricted Materials Above Threshold
EU REACH Regulation (EC) No. 1907/2006	Current ECHA Candidate List: JUNE 2023 (235) Candidate List Declared Against: JUNE 2023 (235) Does not contain REACH SVHC
Halogen Content	Not Low Halogen - contains Br or Cl > 900 ppm.
Solder Process Capability	Wave solder capable to 265°C

Product Compliance Disclaimer

This information is provided based on reasonable inquiry of our suppliers and represents our current actual knowledge based on the information they provided. This information is subject to change. The part numbers that TE has identified as EU RoHS compliant have a maximum concentration of 0.1% by weight in homogenous materials for lead, hexavalent chromium, mercury, PBB, PBDE, DBP, BBP, DEHP, DIBP, and 0.01% for cadmium, or qualify for an exemption to these limits as defined in the Annexes of Directive 2011/65/EU (RoHS2). Finished electrical and electronic equipment products will be CE marked as required by Directive 2011/65/EU. Components may not be CE marked. Additionally, the part numbers that TE has identified as EU ELV compliant have a maximum concentration of 0.1% by weight in homogenous materials for lead, hexavalent chromium, and mercury, and 0.01% for cadmium, or qualify for an exemption to these limits as defined in the Annexes of Directive 2000/53/EC (ELV). Regarding the REACH Regulation, the information TE provides on SVHC in articles for this part number is based on the latest European Chemicals Agency (ECHA) 'Guidance on requirements for substances in articles' posted at this URL: https://echa.europa.eu/guidance-documents/guidance-on-reach

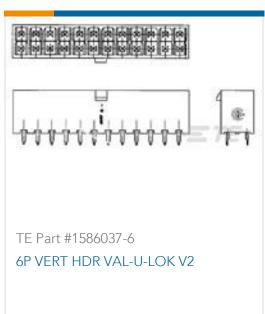
Compatible Parts





Customers Also Bought





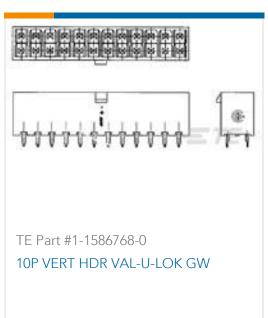














Documents

CAD Files

3D PDF

3D

Customer View Model

ENG_CVM_CVM_2-406541-1_N.2d_dxf.zip

English

Customer View Model

ENG_CVM_CVM_2-406541-1_N.3d_igs.zip

English



Customer View Model

ENG_CVM_CVM_2-406541-1_N.3d_stp.zip

English

By downloading the CAD file I accept and agree to the **Terms and Conditions** of use.

Product Environmental Compliance

Product Compliance Document

English

Product Compliance Document

English

Agency Approvals

UL Report

English