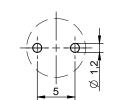
## **Dimensions:** [mm]

Marking

### **Recommended Hole Pattern: [mm]**



$\begin{tabular}{ c c c c c c c c c c c c c c c c c c c$		1110	portios					3	Value		1 101.	
Saturation Current         LsAT         LAL/L < 10 %		Ind	uctance			L	10 kHz/ 250 m	/	4700	μH	±5%	
BC Resistance         Roc         @ 20 °C         10.98         0         type           DC Resistance         Roc         @ 20 °C         15         0         m           Self Resonant Frequency         fres         0.95         MHz         type           Certification:         RoHS Approval         Compliant [2011/65/EU&2015/863]         REACh Approval         Conform or declared [EC)1907/2006]           Halogen Free         Conform or declared [EC)1907/2006]         Halogen Free         Conform [JEDEC JS709B]           Halogen Free         Conform [JEC 61249-2-21]         Conform [JEC 61249-2-21]         Conform [JEC 61249-2-21]           General Properties:         Ambient Temperature (referring to Ing)         -40 up to +85 °C         Conform [JEC 61249-2-21]           Operating Temperature         -40 up to +85 °C         Conform [JEC 61249-2-21]           Moisture Sensitivity Level (MSL)         1         Test conditions (in original packaging)           v60 000         2021-04-25         DN ISO 2768-1m         Image: Mathematical Mathematical Properties: +20 °C, 33 % RH if not specified differently		Rat	ed Current	t		I <sub>R</sub>	ΔT = 40 K		0.2	A	max.	
DC Resistance         R <sub>DC</sub> @ 20 °C         15         Ω         m           Self Resonant Frequency         fres         0.95         MHz         fy           Certification:         Certification:         Compliant [2011/65/EU82015/863]         REACh Approval         Compliant [2011/65/EU82015/863]           REACh Approval         Conform or declared [(EC)1907/2006]         Halogen Free         Conform (JEDEC JS709B]           Halogen Free         Conform [JEC 61249-2-21]         Conform [JEC 61249-2-21]         Conform [JEC 61249-2-21]           General Properties:         Ambient Temperature (referring to 1 <sub>R</sub> )         -40 up to +85 °C         Compliant [2011/65/KBR           Operating Temperature         -40 up to +125 °C         Storage Conditions (in original packaging)         < 40 °C ; < 75 % RH		Sat	uration Cu	rrent		I <sub>SAT</sub>	ΔL/L  < 10 %		0.175	A	typ.	
Self Resonant Frequency       fres       0.95       MHz       ty         Certification:       RoHS Approval       Compliant [2011/65/EU82015/863]       REACh Approval       Conform or declared [EC)1907/2006]         Halogen Free       Conform or declared [EC)1907/2006]       Halogen Free       Conform [JEDEC JS709B]         Halogen Free       Conform [IEC 61249-2-21]       Image: Conform [IEC 61249-2-21]       Image: Conform [IEC 61249-2-21]         General Properties:         Ambient Temperature (referring to Ing)       -40 up to +85 °C         Operating Temperature       -40 up to +125 °C         Storage Conditions (in original packaging)       < 40 °C ; < 75 % RH		DC	Resistance	e		R <sub>DC</sub>	@ 20 °C		10.98	Ω	typ.	
Self Resonant Frequency       fres       0.95       MHz       ty         Certification:       RoHS Approval       Compliant [2011/65/EU82015/863]       REACh Approval       Conform or declared [EC)1907/2006]         Halogen Free       Conform or declared [EC)1907/2006]       Halogen Free       Conform [JEDEC JS709B]         Halogen Free       Conform [IEC 61249-2-21]       Image: Conform [IEC 61249-2-21]       Image: Conform [IEC 61249-2-21]         General Properties:         Ambient Temperature (referring to Ing)       -40 up to +85 °C         Operating Temperature       -40 up to +125 °C         Storage Conditions (in original packaging)       < 40 °C ; < 75 % RH		DC	Resistance	e		R <sub>DC</sub>	@ 20 °C		15	Ω	max.	
RoHS Approval       Compliant [2011/65/EU82015/863]         REACh Approval       Conform or declared [(EC)1907/2006]         Halogen Free       Conform [JEDEC JS709B]         Halogen Free       Conform [JEC 61249-2-21]         General Properties:         Ambient Temperature (referring to 1 <sub>R</sub> )         -40 up to +85 °C         Operating Temperature       -40 up to +125 °C         Storage Conditions (in original packaging)       < 40 °C ; < 75 % RH		Sel	f Resonant	t Frequency	/				0.95	MHz	typ.	
REACh Approval       Conform or declared [(EC)1907/2006]         Halogen Free       Conform [JEDEC JS709B]         Halogen Free       Conform [IEC 61249-2-21]         General Properties:         Ambient Temperature (referring to 1 <sub>R</sub> )         Operating Temperature       -40 up to +85 °C         Operating Temperature       -40 up to +125 °C         Storage Conditions (in original packaging)       < 40 °C ; < 75 % RH         Moisture Sensitivity Level (MSL)       1         Test conditions of Electrical Properties: +20 °C, 33 % RH if not specified differently         Determine Mode Wire Wound         Moisture Sensitivity Level (MSL)       1         Test conditions of Electrical Properties: +20 °C, 33 % RH if not specified differently         VEE-T1 Radial Leaded Wire Wound       Image: Condetter Wound         Inductor       Over Condetter Wound												
Ide - 2:1     Halogen Free     Conform [JEDEC JS709B]       Halogen Free     Conform [IEC 61249-2-21]       General Properties:     Ambient Temperature (referring to I <sub>R</sub> )       Operating Temperature     -40 up to +85 °C       Operating Temperature     -40 up to +125 °C       Storage Conditions (in original packaging)     < 40 °C ; < 75 % RH		Roł	IS Approva	al			Compliant	[2011/6	5/EU&2015	/863]		
Ie - 2:1       Halogen Free       Conform [IEC 61249-2-21]         General Properties:         Ambient Temperature (referring to I <sub>R</sub> )       -40 up to +85 °C         Operating Temperature       -40 up to +125 °C         Storage Conditions (in original packaging)       < 40 °C ; < 75 % RH		RE/	ACh Approv	val			Conform or	declared	l [(EC)1907	/2006]		
General Properties:         Ambient Temperature (referring to I <sub>R</sub> )         Operating Temperature         -40 up to +85 °C         Operating Temperature         -40 up to +125 °C         Storage Conditions (in original packaging)          -40 up to +125 °C         Storage Conditions (in original packaging)       < 40 °C ; < 75 % RH		Hal	ogen Free				Confo	rm (JED	EC JS709B	]		
Ambient Temperature (referring to l <sub>R</sub> )       -40 up to +85 °C         Operating Temperature       -40 up to +125 °C         Storage Conditions (in original packaging)       < 40 °C ; < 75 % RH	le - 2:1	Hal	ogen Free				Confor	m [IEC 6	61249-2-21	]		
mackaging)       1         Moisture Sensitivity Level (MSL)       1         Test conditions of Electrical Properties: +20 °C, 33 % RH if not specified differently         DESCRIPTION         WE-TI Radial Leaded Wire Wound Inductor         ORDER CODE					riginal	< 40 °C; < 75 % RH						
CHECKED REVISION DATE (YYYYAMA DD) CENERAL TOLERANCE DIN ISO 2768-1m DESCRIPTION WE-TI Radial Leaded Wire Wound Inductor		pac	ckaging)									
CHECKED REVISION DATE (YYYYAM-DD) GENERAL TOLEPANICE PROJECTION TRI 006.000 2021-04-25 DIN ISO 2768-1m METHOD DESCRIPTION WE-TI Radial Leaded Wire Wound Inductor ORDER CODE		Moi										
TRi         006.000         2021-04-25         DIN ISO 2768-1m           DESCRIPTION         WE-TI Radial Leaded Wire Wound Inductor         ORDER CODE			Test co	onditions of I	Electrical Pro							
DESCRIPTION WE-TI Radial Leaded Wire Wound Inductor				REVISION					PROJECTION METHOD		<u></u>	
WE-TI Radial Leaded Wire Wound Inductor				006 000							1	
Co. KG Inductor ORDER CODE			TRi	006.000	2021-04-25		DIN 150 2700-111				٢	
			TRI								1	
/44//2104/	Da KG		TRI DESCRIPTION WE-TI	Radial							٢	
	Co. KG		TRI DESCRIPTION WE-TI	Radial							٢ <u> </u>	
szernye Busiless unit status Piege 8075 elSos Valid 1/7	la. KG		TRI DESCRIPTION WE-TI Inducto	Radial			e Wound	744		i	٢	

Test conditions

Value

Unit Tol.

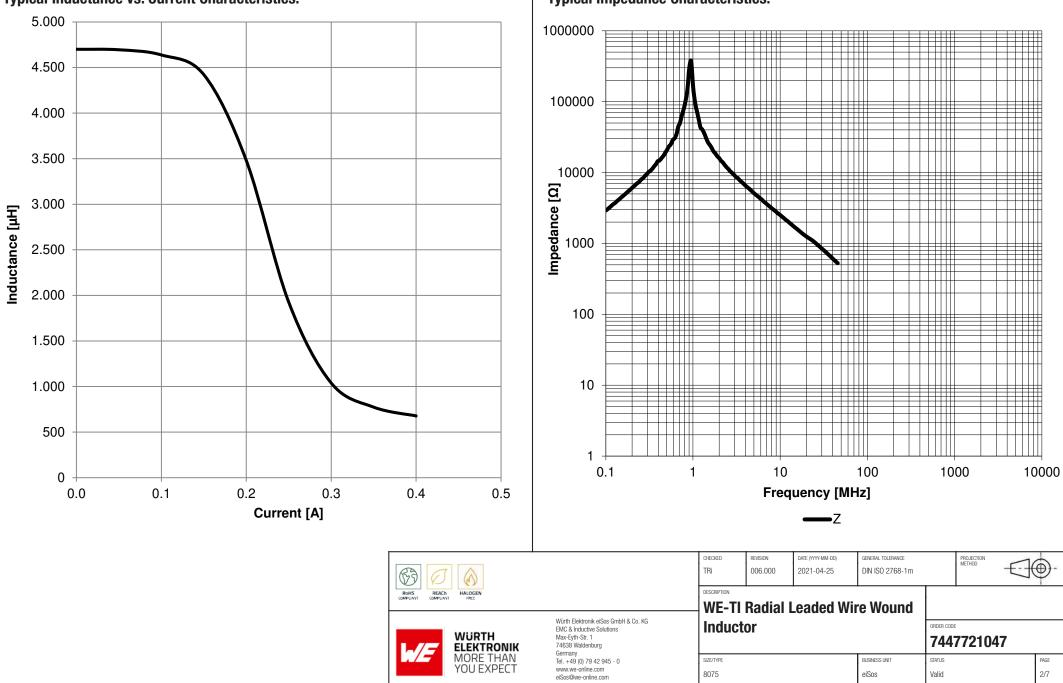
**Electrical Properties:** 

Properties

5 ±0,5 7,5 max. max 3,0 Schematic: 5 ±0,5 Φ 0<u>,65\_typ.</u> hotors ,8 ±0,5 Marking Scale - 3:1 **Product Marking:** Start of Winding ٠ 472 (Inductance Code) Ð 0 RoHS COMPLIANT REACH HALOGEN Würth Elektronik eiSos ( EMC & Inductive Solutio WURTH Max-Eyth-Str. 1 74638 Waldenburg ELEKTRONIK Germany MORE THAN YOU EXPECT Tel. +49 (0) 79 42 945 www.we-online.com

This electronic component has been designed and developed for usage in general electronic equipment only. This product is not authorized for use in equipment where a higher safety standard and reliability standard and rel

eiSos@we-online.com



This electronic component has been designed and developed for usage in general electronic equipment only. This product is not authorized for use in equipment where a higher safety standard and reliability standard is especially required or where a failure of the product is reasonably expected to cause severe personal injury or death, unless the parties have executed an agreement specifically governing such use. Moreover Wurth Elektronik elSos GmbH & Co KG must be informed or every electronic component which is used in electral circuits that require high standard in entibility valuation (automotive control, train control, ship control), train control, ship control, train control, ship control, usage before the design-in stage. In addition, sufficient reliability evaluation checks for safety must be performed on every electronic component which is used in electrical circuits that require high stately and reliability valuation checks for safety must be performed on every electronic component which is used in electrical circuits that require high stately and reliability availation so performance.

## Typical Inductance vs. Current Characteristics:

**Typical Impedance Characteristics:** 



Α-

А

Tolerance

Value

T

L2

(mm)

245.00

typ.

С

L2

typ.

17.00

(mm)

L1

typ.

(mm)

221.00

L1

W

typ.

(mm)

'L (mm)

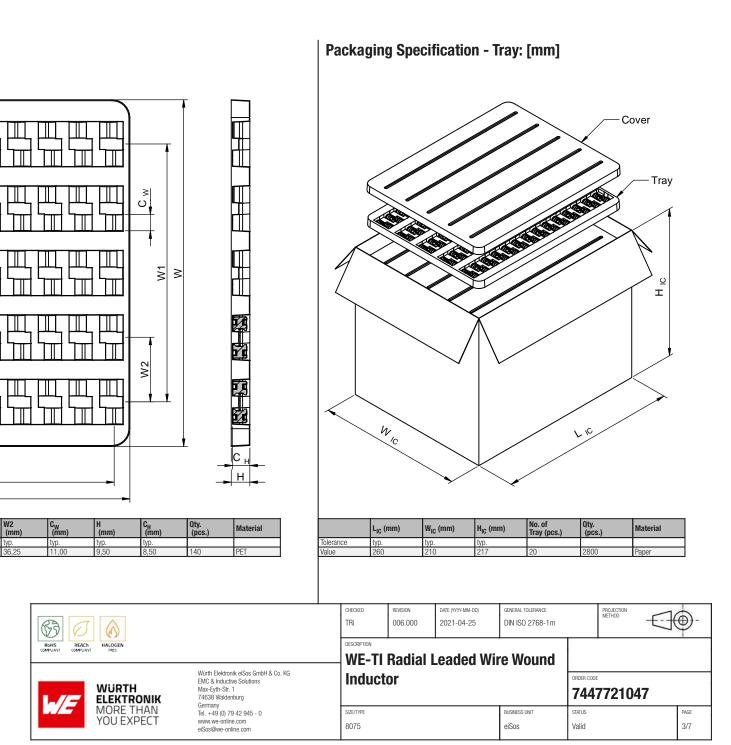
W1

typ.

(mm)

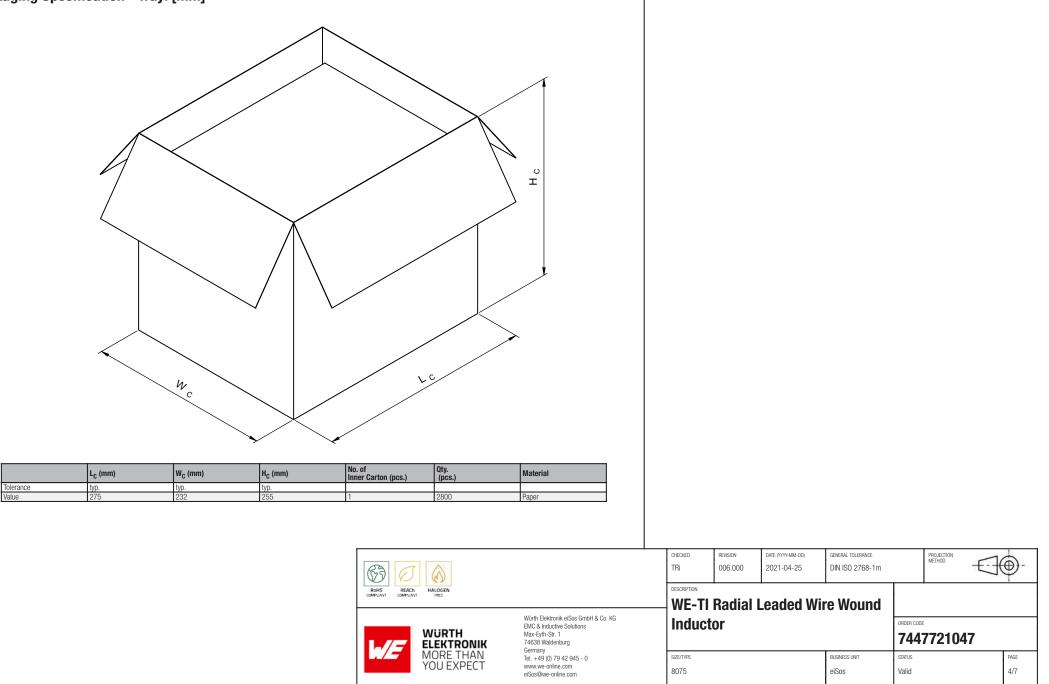
145.00

typ.



This electronic component has been designed and developed for usage in general electronic equipment only. This product is not authorized for use in equipment where a higher safety standard and reliability standard is especially required or where a failure of the product is reasonably expected to cause severe personal injury or death, unless the parties have executed an agreement specifically governing such use. Moreover Wurth Elektronik elSos GmbH & Co KG must be information intended for use in equipment where a higher safety standard and reliability standard and reliability standard is especially required or where a failure of the product is reasonably expected to cause severe personal injury or death, unless the parties have executed an agreement specifically governing such use. Moreover Wurth Elektronik elSos GmbH & Co KG must be information intended for use in equivalent is especially required or where a failure of the product is reasonably expected to cause severe personal injury or death, unless the parties have executed an agreement specifically governing such use. Moreover Wurth Elektronik elSos GmbH & Co KG must be information network etc.. Wurth Elektronik elSos GmbH & Co KG must be information intended for use in edicitability functions or performance.





This electronic component has been designed and developed for usage in general electronic equipment only. This product is not authorized for use in equipment where a higher safety standard and reliability standard and rel

## **Classification Wave Soldering Profile:**



---- max temperature procedure

## **Classification Wave Soldering Profile:**

Profile Feature		Pb-Free Assembly	Sn-Pb Assembly
Preheat Temperature Min	T <sub>s min</sub>	100 °C	100 °C
Preheat Temperature Typical	T <sub>s typical</sub>	120 °C	120 °C
Preheat Temperature Max	T <sub>s max</sub>	130 °C	130 °C
Preheat Time $\rm t_s$ from $\rm T_{smin}$ to $\rm T_{smax}$	t <sub>s</sub>	70 seconds	70 seconds
Ramp-up Rate	ΔT	150 °C max.	150 °C max.
Peak Temperature	Т <sub>р</sub>	250 °C - 260 °C	235 °C - 260 °C
Time of actual peak temperature	tp	max. 10 seconds max. 5 seconds each wave	max. 10 seconds max. 5 seconds each wave
Ramp-down Rate, Min		~ 2 K/ second	~ 2 K/ second
Ramp-down Rate, Typical		~ 3.5 K/ second	~ 3.5 K/ second
Ramp-down Rate, Max		~ 5 K/ second	~ 5 K/ second
Time 25 °C to 25 °C		4 minutes	4 minutes

refer to EN61760-1:2006

RoHS REACH HALOGEN			REVISION 006.000	DATE (YYYY-MM-DD) 2021-04-25	GENERAL TOLERANCE DIN ISO 2768-1m		PROJECTION METHOD		<b>)</b> -
Würth Elektronik eiSas GmbH & Co. KG EMC & Inductive Solutions Max-Eyth-Str. 1 74338 Waldenburg Germany		WE-TI Induct		Leaded Wi	re Wound	ORDER CODE 7447	772104	47	
YOU EXPECT	MORE I HAN Tel. +49 (0) 79 42 945 - 0				BUSINESS UNIT eiSos	status Valid		1	page 5/7

This electronic component has been designed and developed for usage in general electronic equipment only. This product is not authorized for use in equipment where a higher safety standard and reliability standard and rel

## **Cautions and Warnings:**

# The following conditions apply to all goods within the product series of WE-TI of Würth Elektronik eiSos GmbH & Co. KG:

#### **General:**

- This electronic component was designed and manufactured for use in general electronic equipment.
- Würth Elektronik must be asked for written approval (following the PPAP procedure) before incorporating the components into any
  equipment in fields such as military, aerospace, aviation, nuclear control, submarine, transportation (automotive control, train control,
  ship control), transportation signal, disaster prevention, medical, public information network, etc. where higher safety and reliability are
  especially required and/or if there is the possibility of direct damage or human injury.
- · Electronic components that will be used in safety-critical or high-reliability applications, should be pre-evaluated by the customer.
- The component is designed and manufactured to be used within the datasheet specified values. If the usage and operation conditions
  specified in the datasheet are not met, the wire insulation may be damaged or dissolved.
- Do not drop or impact the components, the component may be damaged.
- Würth Elektronik products are qualified according to international standards, which are listed in each product reliability report. Würth
  Elektronik does not warrant any customer qualified product characteristics beyond Würth Elektroniks' specifications, for its validity and
  sustainability over time.
- The customer is responsible for the functionality of their own products. All technical specifications for standard products also apply to customer specific products.

#### **Product specific:**

#### Soldering:

- The solder profile must comply with the technical product specifications. All other profiles will void the warranty.
- All other soldering methods are at the customers' own risk.

#### **Cleaning and Washing:**

Washing agents used during the production to clean the customer application might damage or change the characteristics of the wire
insulation, marking or plating. Washing agents may have a negative effect on the long-term functionality of the product.

#### Potting:

If the product is potted in the costumer application, the potting material might shrink or expand during and after hardening. Shrinking
could lead to an incomplete seal, allowing contaminants into the core. Expansion could damage the components. We recommend a
manual inspection after potting to avoid these effects.

#### **Storage Conditions:**

- A storage of Würth Elektronik products for longer than 12 months is not recommended. Within other effects, the terminals may suffer degradation, resulting in bad solderability. Therefore, all products shall be used within the period of 12 months based on the day of shipment.
- Do not expose the components to direct sunlight.
- The storage conditions in the original packaging are defined according to DIN EN 61760-2.
- The storage conditions stated in the original packaging apply to the storage time and not to the transportation time of the components.

#### Packaging:

 The packaging specifications apply only to purchase orders comprising whole packaging units. If the ordered quantity exceeds or is lower than the specified packaging unit, packaging in accordance with the packaging specifications cannot be ensured.

#### Handling:

- · Violation of the technical product specifications such as exceeding the nominal rated current will void the warranty.
- Applying currents with audio-frequency signals might result in audible noise due to the magnetostrictive material properties.
- Due to heavy weight of the components, strong forces and high accelerations might have the effect to damage the electrical connection
  or to harm the circuit board and will void the warranty.
- Please be aware that products provided in bulk packaging may get bent and might lead to derivations from the mechanical
  manufacturing tolerances mentioned in our datasheet, which is not considered to be a material defect.
- The temperature rise of the component must be taken into consideration. The operating temperature is comprised of ambient temperature and temperature rise of the component. The operating temperature of the component shall not exceed the maximum temperature specified.

These cautions and warnings comply with the state of the scientific and technical knowledge and are believed to be accurate and reliable. However, no responsibility is assumed for inaccuracies or incompleteness.

				CHECKED TRI	REVISION 006.000	DATE (YYYY-MM-DD) 2021-04-25	GENERAL TOLERANCE DIN ISO 2768-1m		PROJECTION METHOD	=	<b>)</b> -
				WE-TI Radial Leaded Wire Wound							
	L//	WÜRTH ELEKTRONIK	Würth Elektronik eiSos GmbH & Co. KG EMC & Inductive Solutions Max-Eyth-Str. 1 74638 Waldenburg Germany	Induct	or			ORDER CODE	772104	7	
		MORE THAN YOU EXPECT Www.we-online.com		SIZE/TYPE 8075			BUSINESS UNIT eiSos	status Valid		1	PAGE 6/7

This electronic component has been designed and developed for usage in general electronic equipment only. This product is not authorized for use in equipment where a higher safety standard and reliability standard is especially required or where a failure of the product is reasonably expected to cause severe personal injury or death, unless the parties have executed an agreement specifically governing such use. Moreover Würth Elektronik elSos GmbH & Co KG must be information intended for use age in agreement specifically governing such use, in addition, sufficient reliability standard is especially required or where a failure of the product is reasonably expected to cause severe personal injury or death, unless the parties have executed an agreement specifically governing such use. Moreover Würth Elektronik elSos GmbH & Co KG must be information intended for use age for one to every electrical circuits that require high astept and reliability evaluation checks for safety must be performation component which is used in electrical circuits that require high astept and reliability uncleas.

## **Important Notes**

## The following conditions apply to all goods within the product range of Würth Elektronik eiSos GmbH & Co. KG:

#### **1. General Customer Responsibility**

Some goods within the product range of Würth Elektronik eiSos GmbH & Co. KG contain statements regarding general suitability for certain application areas. These statements about suitability are based on our knowledge and experience of typical requirements concerning the areas, serve as general guidance and cannot be estimated as binding statements about the suitability for a customer application. The responsibility for the applicability and use in a particular customer design is always solely within the authority of the customer. Due to this fact it is up to the customer to evaluate, where appropriate to investigate and decide whether the device with the specific product characteristics described in the product specification is valid and suitable for the respective customer application or not.

#### 2. Customer Responsibility related to Specific, in particular Safety-Relevant Applications

It has to be clearly pointed out that the possibility of a malfunction of electronic components or failure before the end of the usual lifetime cannot be completely eliminated in the current state of the art, even if the products are operated within the range of the specifications. In certain customer applications requiring a very high level of safety and especially in customer applications in which the malfunction or failure of an electronic component could endanger human life or health it must be ensured by most advanced technological aid of suitable design of the customer application that no injury or damage is caused to third parties in the event of malfunction or failure of an electronic component. Therefore, customer is cautioned to verify that data sheets are current before placing orders. The current data sheets can be downloaded at www.we-online.com.

#### 3. Best Care and Attention

Any product-specific notes, cautions and warnings must be strictly observed. Any disregard will result in the loss of warranty.

#### 4. Customer Support for Product Specifications

Some products within the product range may contain substances which are subject to restrictions in certain jurisdictions in order to serve specific technical requirements. Necessary information is available on request. In this case the field sales engineer or the internal sales person in charge should be contacted who will be happy to support in this matter.

#### 5. Product R&D

Due to constant product improvement product specifications may change from time to time. As a standard reporting procedure of the Product Change Notification (PCN) according to the JEDEC-Standard inform about minor and major changes. In case of further queries regarding the PCN, the field sales engineer or the internal sales person in charge should be contacted. The basic responsibility of the customer as per Section 1 and 2 remains unaffected.

#### 6. Product Life Cycle

Due to technical progress and economical evaluation we also reserve the right to discontinue production and delivery of products. As a standard reporting procedure of the Product Termination Notification (PTN) according to the JEDEC-Standard we will inform at an early stage about inevitable product discontinuance. According to this we cannot guarantee that all products within our product range will always be available. Therefore it needs to be verified with the field sales engineer or the internal sales person in charge about the current product availability expectancy before or when the product for application design-in disposal is considered. The approach named above does not apply in the case of individual agreements deviating from the foregoing for customer-specific products.

#### 7. Property Rights

All the rights for contractual products produced by Würth Elektronik eiSos GmbH & Co. KG on the basis of ideas, development contracts as well as models or templates that are subject to copyright, patent or commercial protection supplied to the customer will remain with Würth Elektronik eiSos GmbH & Co. KG does not warrant or represent that any license, either expressed or implied, is granted under any patent right, copyright, mask work right, or other intellectual property right relating to any combination, application, or process in which Würth Elektronik eiSos GmbH & Co. KG components or services are used.

#### 8. General Terms and Conditions

Unless otherwise agreed in individual contracts, all orders are subject to the current version of the "General Terms and Conditions of Würth Elektronik eiSos Group", last version available at www.we-online.com.

			CHECKED	REVISION 006.000	DATE (YYYY-MM-DD) 2021-04-25	GENERAL TOLERANCE DIN ISO 2768-1m		PROJECTION METHOD	$\square$	<b>)</b> -		
	RoHS REACH HALOGEN COMPLIANT COMPLIANT INC.		WE-TI Radial Leaded Wire Wound					-				
	ELI	URTH EKTRONIK	Würth Elektronik eiSos GmbH & Co. KG EMC & Inductive Solutions Max-Eyth-Str. 1 74638 Waldenburg Germanv	Induct						ORDER CODE 7447721047		
		DRE THAN U EXPECT	Tel. +49 (0) 79 42 945 - 0 www.we-online.com eiSos@we-online.com	SIZE/TYPE 8075			BUSINESS UNIT eiSos	status Valid			page 7/7	

This electronic component has been designed and developed for usage in general electronic equipment only. This product is not authorized for use in equipment where a higher safety standard and reliability standard is especially required or where a failure of the product is reasonably expected to cause severe personal injury or death, unless the parties have executed an agreement specifically governing such use. Moreover Würth Elektronik elSos GmbH & Co KG must be information intended for use age in agreement specifically governing such use, in addition, sufficient reliability standard is especially required or where a failure of the product is reasonably expected to cause severe personal injury or death, unless the parties have executed an agreement specifically governing such use. Moreover Würth Elektronik elSos GmbH & Co KG must be information intended for use age for one to every electrical circuits that require high astept and reliability evaluation checks for safety must be performation component which is used in electrical circuits that require high astept and reliability uncleas.