

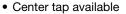
Vishay Spectrol

# 1 <sup>5</sup>/<sub>16</sub>" (33.3 mm) Industrial Single Turn, Bushing Mount, Conductive Plastic Potentiometer



QUICK REFERENCE DATA		
Sensor type	ROTATIONAL, conductive plastic	
Output type	Output by turrets	
Market appliance	Industrial	
Dimensions	1 <sup>5</sup> / <sub>16</sub> " (33.3 mm)	

### **FEATURES**





- Continuous rotation and mechanical stops both standard
- RoHS
- Suitable model for all types of industrial applications
- Material categorization: for definitions of compliance please see <a href="https://www.vishav.com/doc?99912">www.vishav.com/doc?99912</a>

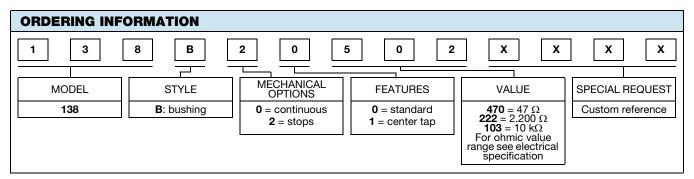
ELECTRICAL SPECIFICATIONS			
PARAMETER	MIL-PRF-39023 TEST PROCEDURES APPLY		
	STANDARD	SPECIAL	
Ohmic Value Range	1 k $\Omega$ to 50 k $\Omega$	1 k $\Omega$ to 50 k $\Omega$	
Tolerance	± 10 %	± 5 %	
Linearity (independent)	STANDARD	BEST PRACTICAL	
	± 0.5 %	± 0.25 %	
Output Smoothness	0.1 % maximum		
Power Rating	40 °C ambient		
		2 W	
	derated to zero at 125 °C		
Electrical Angle			
Continuous	345° ± 4°		
Stops	$340^{\circ} \pm 5^{\circ}$		
Insulation Resistance	1000 M $\Omega$ minimum at 500 V $_{DC}$		
Dielectric Strength	1000 V <sub>RMS</sub> , 60 Hz		
Absolute Minimum Resistance	1.0 % of total resistance		
Minimum Voltage	0.5 % maximum		
Temperature Coefficient of Resistance	± 600 ppm/°C maximum		

MATERIAL SPECIFICATIONS		
Housing	Molded glass filled thermoplastic	
Rear Lid	Glass filled thermoset plastic	
Shaft	Stainless steel, non-magnetic	
Terminals	Brass, plated for solderability, non-passivated	
Mount Hardware Lockwasher Internal Tooth: Panel nut:	Steel, nickel plated Brass, nickel plated	

ENVIRONMENTAL SPECIFICATIONS		
Vibration 15 g thru 2000 Hz		
Shock	50 <i>g</i>	
Salt Spray	48 h	
Rotational Life	2 million	
Shaft Revolutions		
Operating Temperature Range	-55 °C to +125 °C	


#### Note

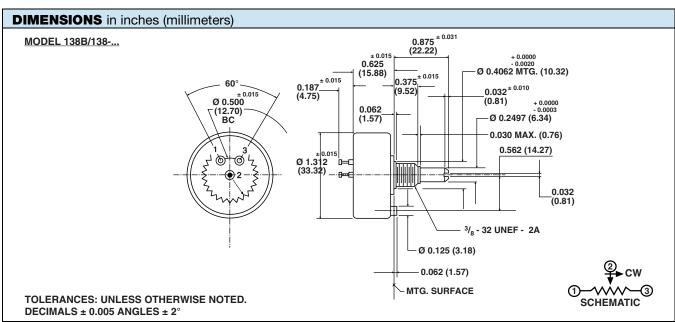
 Nothing stated herein shall be construed as a guarantee of quality or durability



Revision: 29-Nov-17 1 Document Number: 57033

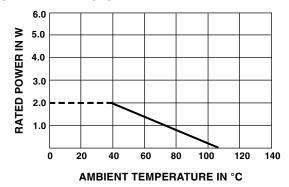
## Vishay Spectrol





MECHANICAL SPECIFICATIONS			
PARAMETER			
Rotation	360° (continuous) 340° ± 5° stops		
Bearing Type	Sle	Sleeve	
Torque (maximums)	<b>STARTING</b> 1.0 oz in (72 g - cm)	<b>RUNNING</b> 0.7 oz in (50.40 g - cm)	
Runouts (maximums)			
Shaft Runout (TIR)	0.002" (0	0.002" (0.05 mm)	
Pilot Dia. Runout (TIR)	0.003" (0	0.003" (0.08 mm)	
Lateral Runout (TIR)	0.005" (0	0.005" (0.13 mm)	
Shaft End Play	0.008" (0	0.008" (0.20 mm)	
Shaft Radial Play	0.003" (0	0.003" (0.08 mm)	
Weight	1.0 oz. maxin	1.0 oz. maximum (28.35 g)	
Stop Strength	8.0 in - lbs (9.21 kg - cm) (stops version only)		

#### **POWER RATING CHART**



MARKING	
Unit Identification	Units shall be marked with Vishay Spectrol name, model number, resistance and tolerance, linearity, terminal identification, and data code Applicable test procedures: MIL-R-39023 Example of a marking for a standard part: 138-2-0-502



### **Legal Disclaimer Notice**

Vishay

### **Disclaimer**

ALL PRODUCT, PRODUCT SPECIFICATIONS AND DATA ARE SUBJECT TO CHANGE WITHOUT NOTICE TO IMPROVE RELIABILITY, FUNCTION OR DESIGN OR OTHERWISE.

Vishay Intertechnology, Inc., its affiliates, agents, and employees, and all persons acting on its or their behalf (collectively, "Vishay"), disclaim any and all liability for any errors, inaccuracies or incompleteness contained in any datasheet or in any other disclosure relating to any product.

Vishay makes no warranty, representation or guarantee regarding the suitability of the products for any particular purpose or the continuing production of any product. To the maximum extent permitted by applicable law, Vishay disclaims (i) any and all liability arising out of the application or use of any product, (ii) any and all liability, including without limitation special, consequential or incidental damages, and (iii) any and all implied warranties, including warranties of fitness for particular purpose, non-infringement and merchantability.

Statements regarding the suitability of products for certain types of applications are based on Vishay's knowledge of typical requirements that are often placed on Vishay products in generic applications. Such statements are not binding statements about the suitability of products for a particular application. It is the customer's responsibility to validate that a particular product with the properties described in the product specification is suitable for use in a particular application. Parameters provided in datasheets and / or specifications may vary in different applications and performance may vary over time. All operating parameters, including typical parameters, must be validated for each customer application by the customer's technical experts. Product specifications do not expand or otherwise modify Vishay's terms and conditions of purchase, including but not limited to the warranty expressed therein.

Hyperlinks included in this datasheet may direct users to third-party websites. These links are provided as a convenience and for informational purposes only. Inclusion of these hyperlinks does not constitute an endorsement or an approval by Vishay of any of the products, services or opinions of the corporation, organization or individual associated with the third-party website. Vishay disclaims any and all liability and bears no responsibility for the accuracy, legality or content of the third-party website or for that of subsequent links.

Except as expressly indicated in writing, Vishay products are not designed for use in medical, life-saving, or life-sustaining applications or for any other application in which the failure of the Vishay product could result in personal injury or death. Customers using or selling Vishay products not expressly indicated for use in such applications do so at their own risk. Please contact authorized Vishay personnel to obtain written terms and conditions regarding products designed for such applications.

No license, express or implied, by estoppel or otherwise, to any intellectual property rights is granted by this document or by any conduct of Vishay. Product names and markings noted herein may be trademarks of their respective owners.