PIM-Mini-200 Pulsed Current Source — Datasheet





Precision Pulse Control

The Mini-200 is a compact and lightweight pulsed current source designed to drive laser diodes, bars, arrays, or any low-impedance load. The key specifications are output current from 25 A to 200 A, rise and fall times below 10 μ s at 200 A, pulse widths from 25 μ s to 250 μ s, forward voltage from 0 V to 48 V, and pulse repetition rate from single shot to 200 Hz.

System Operation

The Mini-200 output current may be set with an internal potentiometer or an analog voltage. The pulse width is controlled with the input trigger signal.

The system requires two DC voltages for operation, 12 V and compliance voltage equal to 12 V above the laser diode's forward voltage.

Output Cable

The laser or load is connected to the Mini-200 with 22 AWG twisted pair cable (included) with a length of 15 cm (6 inches) or less.

What is included?

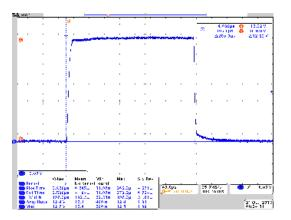
Mini-200 Mini-200 Pulser

DC Input Cable Output Cable

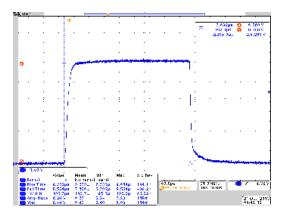
Control Signal Cable

Ordering Information

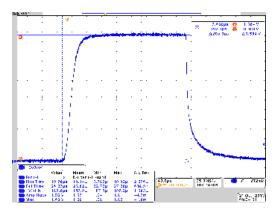
Mini-200



200 A, 25 V compliance, 20 Hz, 200 µs pulse width



100 A, 19 V compliance, 20 Hz, 200 µs pulse width



25 A, 14 V compliance, 20 Hz, 200 µs pulse width

PIM-Mini-200 Pulsed Current Source — Datasheet



Pulse Amplitude

Output Current Range 25 A to 200 A

Setpoint Accuracy ±1 % of full scale current

Current Overshoot < 0.1 %

Current Rise/Fall Time $\leq 300 \ \mu s: 2 \ A \leq current setpoint \leq 5 \ A \leq 100 \ \mu s: 5 \ A \leq current setpoint \leq 10 \ A$

 \leq 55 μ s : 10 A \leq current setpoint \leq 15 A \leq 45 μ s : 15 A \leq current setpoint \leq 20 A \leq 40 μ s : 20 A \leq current setpoint \leq 40 A \leq 30 μ s : 40 A \leq current setpoint \leq 60 A \leq 20 μ s : 60 A \leq current setpoint \leq 80 A \leq 16 μ s : 80 A \leq current setpoint \leq 140 A

≤ 10 µs : current setpoint > 140 A

Polarity Positive Forward Voltage 0 V to 48 V

Trigger (J1-Pin 6)

Frequency Range ≤ 200 Hz * See SOA graphs on next page

Input Voltage Levels 0 V, output off

5 V, output on

Termination impedance 50 Ω

Trigger pulse width 25 µs to 250 µs

Delay (external to output) $\leq 1 \mu s$ (typical)

Current Setpoint Control (J1-Pin 4)

Input Voltage Levels 5 V or open : internal potentiometer control

0 V: external control

Termination impedance $9,000 \Omega$ Response time on change $\leq 0.5 \mu s$

Analog Current Setpoint (J1-Pin 5)

Input Voltage Levels 0 V to 2.048 V

0.000 V = 0 A output 2.000 V = 200 A output

Termination impedance $90,000 \Omega$ Response time on change $\leq 0.5 \mu s$

Current Monitor

Current monitor 0 V to 0.500 V

200 A output current = 0.500 V (typical)

 $\begin{array}{ll} \text{Current monitor termination} & 50~\Omega \\ \text{Current monitor connector} & \text{SMB} \end{array}$

Control Signal Connector (J1)

Connector Molex # 70553-0110

Pin 1: 12 V DC Pin 2: 12 V return Pin 3: 12 V return

Pin 4: Current setpoint control Pin 5: Analog current setpoint

Pin 6: Trigger

Output Connector (J6)

Connector Molex # 22-12-2024

Pin 1: Out + Pin 2: Out – 12 V Power Specifications (J1-Pin 1)

Voltage requirements 12 V DC ± 5% Current requirements 0.100 A

DC Input Connector (J2)

Connector Molex # 22-12-2024

Pin 1: DC + Pin 2: DC -

DC Input Power Specifications

Voltage requirements forward voltage + 12 V DC ± 5%*1

Voltage Range 12 V DC to 60 V DC

Current requirements 5.0 A

*1 Operation of instrument outside of this voltage can cause permanent damage to the instrument and/or load.

General

Size (HxWxD) 11.3 cm x 12.65 cm x 5.4 cm

(4.425" x 4.975" x 2.125")

Weight 0.5 kg

(16 oz)

Mounting hole diameter 4.5 mm

(0.180")

Mounting hole placement 3.49 cm x 11.6 cm

(1.375" x 4.575")

Operating Temperature 10°C to 40°C

Cooling Convection air cooled

Notes

Warranty—One year parts and labor on defects in materials and workmanship.

The Mini-200 current source meets or exceeds these specifications.

All specifications are measured with 10 cm of 22 AWG twisted pair wire connecting the Mini-200 to a low impedance/inductance load (HPL-2400-1.00 and HPL-2400-0.063).

Specifications subject to change without notice.

PIM-Mini-200 Pulsed Current Source — Datasheet



