

EGP.2M.319.XLN

SUMMARY

Wires

Low voltage

19



Image is for illustrative purpose only

Series	2M				
Termination type	Female print PCB				
IP rating	68 mated (mating interface)				
AWG wire size	0.00 - 0.00				
Cable Ø	0.00 - 0.00 mm				
Status	active				
Matching parts	FMP.2M.319.XLC				

Request a quote

Download

PCB Eagle Pattern PCB Altium Pattern PCB KiCad Pattern Catalog

TECHNICAL DETAILS

Mechanics

Shell Style/Model	EG*: Fixed receptacle, nut fixing, for printed circuit				
Keying	3 keys (beta=150, gamma=60, plug: male contacts, receptacle: female contacts)				
Housing Material	Aluminium (nickel plated [SAE AMS QQ N 290], anthracite color) shell and nut, other pieces bronze/brass				
Weight	14.26 g				
Performance					
Configuration	2M.319 : 19 Low Voltage				
Insulator	L: PEEK				
Rated Current	4 Amps				
Specifications					

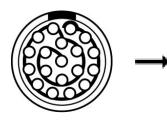
Contact Type: Print (straight) Contact Dia.: 0.7 mm (0.028in) R (max): 6.1 mOhm Test voltage (kV rms) Contact-contact: 1.20 Test voltage (kV rms) Contact-shell: 1.00

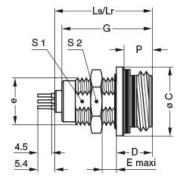
Others

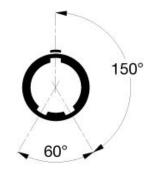
LEMO products and services are provided "as is". LEMO makes no warranties or representations with regard to LEMO product & services or use of them, express, implied or statutory, including for accuracy, completeness, or security. The user is fully responsible for his products and applications using LEMO components.

Endurance (Shell): 3000 mating cycles Temp (min / max): -20°C / +200°C Humidity (max): 21 days at 95% Gunfire vibration: 25 Hz - 2000 Hz, 3 axis (Apache helicopter) Vibration-Sine: 30 g, 3 axes, 12 hr [10 Hz - 2000 Hz] Vibration-Random: 37.8 g rms - 3 axes, 4 hr amb [50 Hz - 2000 Hz] Shock Resistance: 300 g [3 ms] Lighting strike EIA 364-75: 10K amps - 6 times Thermal shock: 5 cycles: -65°C to +150°C EMI Shielding EIA 364-66A: >= 80 dB (1 GHz), >=70 dB (3 GHz), >= 58 dB (6 GHz), >= 40 dB (10 GHz) Salt Spray Corrosion: max. 48 hr

DRAWINGS







Dimensions

	С	D	E	G	Lr	Ls	Р	S1	S2	e
mm.	17.2	6.8	4.5	16.8	18.3	18.3	5.3	12.5	17	M14x1.0
in.	0,68	0,27	0,18	0,66	0,72	0,72	0,21	0,49	0,67	

RECOMMENDED BY LEMO

Tools

LEMO products and services are provided "as is". LEMO makes no warranties or representations with regard to LEMO product & services or use of them, express, implied or statutory, including for accuracy, completeness, or security. The user is fully responsible for his products and applications using LEMO components.

LEMO products and services are provided "as is". LEMO makes no warranties or representations with regard to LEMO product & services or use of them, express, implied or statutory, including for accuracy, completeness, or security. The user is fully responsible for his products and applications using LEMO components.