Technical Data Sheet



SP3T Terminated Ramses SMA 3GHz Latching Indicators 12Vdc Diodes

D-sub connector

PAGE 1/2 ISSUE 06-02-18 SERIE : SPnT PART NUMBER : R574332335

RF CHARACTERISTICS

Number of ways : 3

Frequency range : 0 - 3 GHz Impedance : 50 Ohms

Frequency (GHz)	DC - 3
VSWR max	1.20
Insertion loss max	0.20 dB
Isolation min	80 dB
Average power (*)	240 W

TERMINATION IMPEDANCE : 50 Ohms

TERM. AVG. POWER AT 25° C : 1 W per termination / 3 W total power

ELECTRICAL CHARACTERISTICS

Actuator : LATCHING

Nominal current ** : 320 mA / RESET : 960 mA ****

Actuator voltage (Vcc) : 12V (10.2 to 13V) / NEGATIVE COMMON

Terminals : 25 pins D-SUB male connector

Indicator rating : 1 W / 30 V / 100 mA

MECHANICAL CHARACTERISTICS

Connectors : SMA female per MIL-C 39012
Life : 2 million cycles per position

Switching Time*** : < 15 msConstruction : Splashproof
Weight : < 250 g

ENVIRONMENTAL CHARACTERISTICS

Operating temperature range : -40°C to +85°C Storage temperature range : -55°C to +85°C

(* Average power at 25°C per RF Path)

(** At 25° C ±10%)

(*** Nominal voltage; 25° C)

(**** Reset : supply voltage time 1sec. max. / duty cycle 10%)





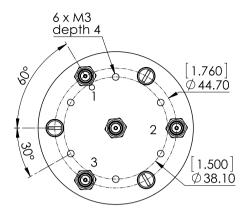


SP3T Terminated Ramses SMA 3GHz Latching Indicators 12Vdc Diodes

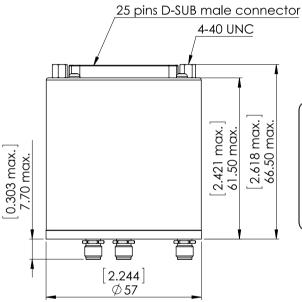
D-sub connector

PAGE 2/2 ISSUE 06-02-18 SERIE : SPnT PART NUMBER : R574332335

DRAWING

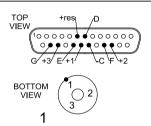


Voltage	RF Continuity	Ind.
-C +RESET	All ports open	
-C +1	IN ↔ 1	D.E
-C +2	$IN \leftrightarrow 2$	D.F
-C +3	$IN \leftrightarrow 3$	D.G



General tolerances: ±0,5 mm [0,02 in]

LABEL

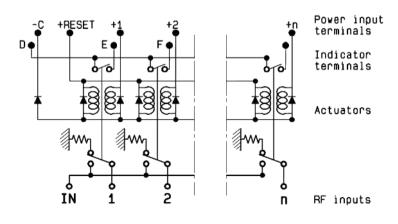


RADIALL® R574332335 0 - 3 GHz Un : 12V Lot : ____



2

SCHEMATIC DIAGRAM



This document contains proprietary information and such information shall not be disclosed to any third party for any purpose whatsoever or used for manufacturing purposes without prior written agreement from Radiall. The data defined in this document are given as an indication, in the effort to improve our products; we reserve the right to make any changes judged necessary.