# 32.768kHz CERAMIC SMD CRYSTAL OSCILLATOR

# **ASHK SERIES**





# Compliant 4.0 x 2.5 x 0.9 mm

#### **FEATURES**:

- Ultra low uA current consumption with CMOS output
- Miniature ceramic package (4.0 x 2.5 x 0.9mm)
- Operating Temp -40°C to +85°C
- Start up time less than 1 sec with supply voltage 1.5 to 5.5V
- Tri-state function
- · Pb-free reflow capable

#### **APPLICATIONS:**

- General purpose clock generator for digital systems
- Clock drivers for Real Time Clocks
- Timekeeping in network servers and computers
- · Electricity, gas and water metering
- Portable field communication
- · Mobile phone

- Clock & Data recovery
- CCD clock for VTR camera
- Computers and peripherals
- Portable MP3 players & games

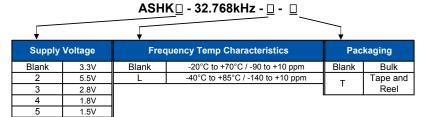
### > STANDARD SPECIFICATIONS:

PARAMETERS	
ABRACON P/N	ASHK Series
Frequency range:	32.768kHz
Operating temperature:	-20° C to + 70° C (see options)
Storage temperature:	- 55° C to + 125° C
Frequency tolerance:	+5 ± 20ppm @ +25° C Vdd=3.3V; referenced to 32.768kHz
Overall frequency stability:	-120 to +10 ppm over -20 to +70° C; referenced to frequency measured @ 25 °C
Supply voltage (Vdd):	3.3 V ± 5% (see options. 1.5 to 5.5V)
Supply current:	Please see Table 1
Symmetry:	40/60 % @ 1/2Vdd
Rise and fall time (Tr/Tf):	200ns max. (10% to 90%Vdd, CL=15pF)
Startup time:	1 sec max. for Vdd=3.3V @ +25° C
Output load:	CMOS (15 pF max.)
Output voltage (CL=15pF @ +25 °C):	VOH = Vdd-0.4V min. VOL = 0.4V max.
Tri-state function:	"1" (VIH >= 0.9*Vdd) (Pin must be set "1" to oscillate) "0" (VIL < 0.1*Vdd) : Hi Z
Stand-by current:	250nA max. @ +25° C
Aging (first year) 25°C ± 3°C:	± 5ppm max.
Aging (10 years) 25°C ± 3°C:	± 10ppm max.

TABLE 1		
	Supply	Supply
Vdd (V)	Current	Current
	(μA typ.)	(µA max.)
3.3 (STD)	1.4	1.5
5.5	2.2	2.4
2.8	1.2	1.4
1.8	1.0	1.2
1.5	0.8	1.0

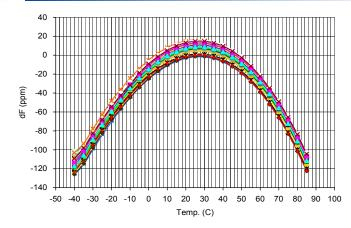
#### **OPTIONS & PART IDENTIFICATION:**

(Left blank if standard)



Please contact ABRACON for more information.

#### TYPICAL TEMP CHARACTERISTICS








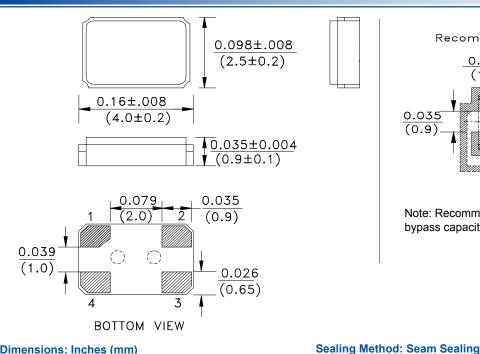
# 32.768kHz CERAMIC SMD CRYSTAL OSCILLATOR

**ASHK SERIES** 





### **OUTLINE DRAWING:**



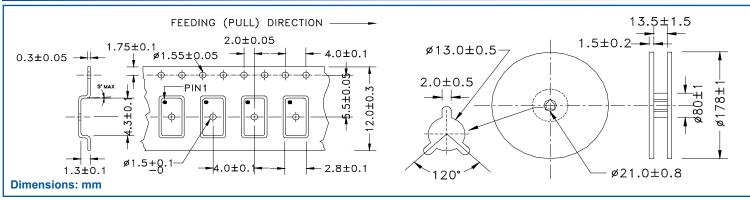
Recommended land pattern 0.075 0.043 (1.1)0.035 (0.9)(0.035)(0.9)0.01uF

Note: Recommend using an approximately 0.01uF bypass capacitor between PIN 2 and 4.

PIN	FUNCTION
1	Tristate
2	GND/Case
3	Output
4	Vdd

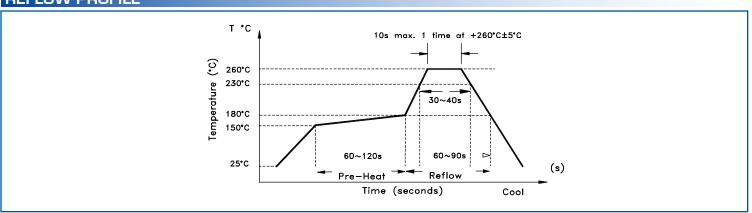
Please remain pin 1 "High" if you do not use the Tri-state function.

## TAPE & REEL: Tape and reel 1,000pcs/reel



### **REFLOW PROFILE**

**Dimensions: Inches (mm)** 



NOTE: Abracon manufactured products are intended for general commercial and industrial use. For applications requiring high reliability and/or presenting extreme operating environment, written consent & authorization from Abracon is required.



