SIEMENS

Data sheet


3SU1851-2GA00-2AA1



Enclosure for command devices 22 mm, round, Enclosure material metal, enclosure top part gray, 1 control point metal, Control point in center, A = palm pushbutton, black, momentary contact type, 1 NO, screw terminal, Floor mounting

product brand name	SIRIUS ACT
product designation	Enclosures
product type designation	3SU1
equipment of commanding and signaling device	A = Palm switch, momentary-contact type
manufacturer's article number	
 of supplied contact module 	A2 = 3SU1400-2AA10-1BA0
 of supplied contact module at the command point A 	<u>3SU1400-2AA10-1BA0</u>
2	
Enclosure	
design of the housing	Command point in center
shape of the enclosure front	Square
material of the enclosure	metal
number of command points	1
product component	
 EMERGENCY STOP device 	No
protective collar	No
color of the enclosure top part	grey
delivery state	
● as a kit	No
 pre-wired on strip terminal 	No
fastening method of the enclosure	Vertical
Actuator	
design of the actuating element	Palm switch
suitability for use EMERGENCY OFF switch	No
product feature lockout	No
product extension optional light source	No
color of the actuating element	black
material of the actuating element	plastic
shape of the actuating element	round
number of contact modules	1
type of unlocking device	A = without
Front ring	
product component front ring	No
design of the front ring	Standard
material of the front ring	Metal, high gloss
color of the front ring	silver
Holder	
material of the holder	Plastic
Display	

number of LED modules	0		
General technical data			
product function			
positive opening	No		
EMERGENCY OFF function	No		
EMERGENCY STOP function	No		
protection class IP	IP66, IP67, IP69(IP69K)		
degree of protection NEMA rating	1, 2, 3, 3R, 4, 4X, 12, 13		
shock resistance			
 according to IEC 60068-2-27 	sinusoidal half-wave 15g / 11 ms		
 for railway applications according to EN 61373 	Category 1, Class B		
vibration resistance			
 according to IEC 60068-2-6 	10 500 Hz: 5g		
 for railway applications according to EN 61373 	Category 1, Class B		
reference code according to IEC 81346-2	S		
continuous current of the C characteristic MCB	10 A; for a short-circuit current smaller than 400 A		
continuous current of the quick DIAZED fuse link	10 A		
continuous current of the DIAZED fuse link gG	10 A		
Substance Prohibitance (Date)	10/01/2014		
operating voltage			
• at AC			
— at 50 Hz rated value	5 500 V		
— at 60 Hz rated value	5 500 V		
 at DC rated value 	5 500 V		
Communication/ Protocol			
design of the interface for communication	without		
Auxiliary circuit			
design of the contact of auxiliary contacts	Silver alloy		
number of NC contacts for auxiliary contacts	0		
number of NO contacts for auxiliary contacts	1		
Connections/ Terminals			
type of electrical connection of modules and accessories	Screw-type terminal		
type of electrical connection on enclosure	Cable routing above and below, both 1 x M20		
tightening torque of the screws in the bracket	1 1.2 N·m		
tightening torque of fixing screws in the enclosure cover	1.5 1.7 N·m		
tightening torque with screw-type terminals	0.8 0.9 N·m		
Ambient conditions			
ambient temperature			
during operation	-25 +70 °C		
during storage	-40 +80 °C		
environmental category during operation according to IEC 60721	3M6, 3S2, 3B2, 3C3, 3K6 (with relative air humidity of 10 95%, no condensation in operation permitted for all devices behind front panel)		
Installation/ mounting/ dimensions			
fastening method of modules and accessories	Floor mounting		
height	89.4 mm		
width	85 mm		
depth	119 mm		
shape of the installation opening	round		
Accessories			
number of labels	1		
marking of the name plate for command devices	A = I		
color of the label	A = black		
number of inscription plates	0		
Certificates/ approvals			
General Product Approval		Declaration of Conformity	



Further information

Information- and Downloadcenter (Catalogs, Brochures,...)

https://www.siemens.com/ic10

Industry Mall (Online ordering system)

https://mall.industry.siemens.com/mall/en/en/Catalog/product?mlfb=3SU1851-2GA00-2AA1

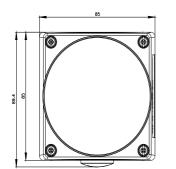
Cax online generator

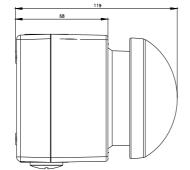
http://support.automation.siemens.com/WW/CAXorder/default.aspx?lang=en&mlfb=3SU1851-2GA00-2AA1

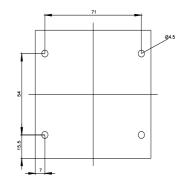
Service&Support (Manuals, Certificates, Characteristics, FAQs,...)

https://support.industry.siemens.com/cs/ww/en/ps/3SU1851-2GA00-2AA1

Image database (product images, 2D dimension drawings, 3D models, device circuit diagrams, EPLAN macros, ...) <u>http://www.automation.siemens.com/bilddb/cax_de.aspx?mlfb=3SU1851-2GA00-2AA1&lang=en</u>







last modified:

1/26/2022 🖸