

1.227 GHz Surface Mount Bandpass Filter



B012MD5S

DESCRIPTION

One of DLI's surface mountable catalog bandpass filters designed for the 5G band. This filter utilizes DLI's low loss temperature stable materials which offer small size and minimal performance variation over temperature. The catalog BPF's are offered in a variety of frequency bands, which offers a drop in solution with highly repeatable performance.

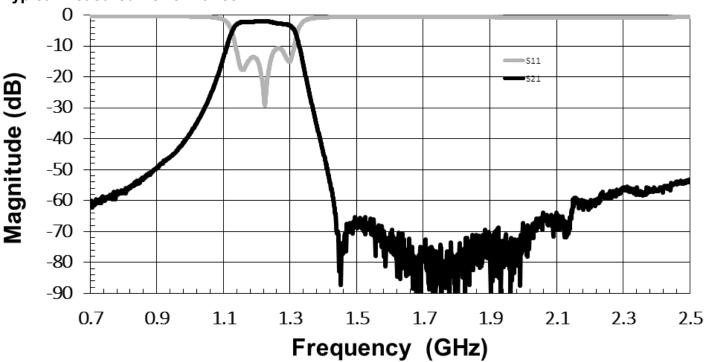
FEATURES

- Small Size
- Shielded Component
- Solder Surface Mount Package
- Moisture Sensitivity Level: MSL1
- Frequency Stable over Temperature
- Operating & Storage Temp: -55°C to +125°C
- Characteristic Impedance: 50Ω

SPECIFICATIONS*

| Parameter | Frequency Range (GHz) | Min | Тур. | Max |
|--------------------------|---|-----|------|-----|
| Insertion Loss (dB) | 1.220 - 1.234 | | 3.5 | 4.2 |
| Return Loss (dB) | | 9.5 | 10 | |
| Low Side Rejection (dB) | DC - 0.925 | 40 | 45 | |
| High Side Rejection (dB) | 1.45 - 2.5 | 40 | 50 | |
| Input Power (W) | | | | TBD |
| Size (L x W x H) | 0.460 x 0.460 x 0.113 in 11.68 x 11.68 x 2.87 mm | | | |

*Electrical specifications based on typical probed performance at room temperature. Insertion loss shall vary ±0.5dB over temperature.



2777 Route 20 East, Cazenovia, NY 13035| Ph.: (315)655-8710 | KCCSales@knowles.com

Typical Measured Performance



1.227 GHz Surface Mount Bandpass Filter



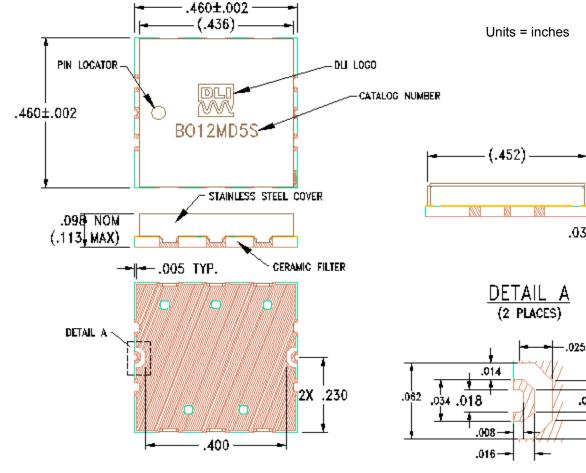
.030

.018

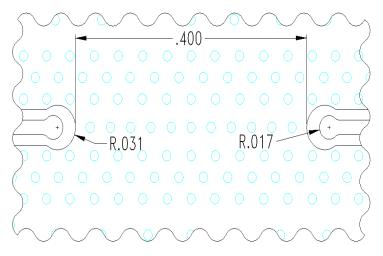
.015

B012MD5S

Physical Dimensions



Recommended PCB Layout



- 50Ω trace dimensions are application specific.
- Ensure adequate grounding beneath the part.



2777 Route 20 East, Cazenovia, NY 13035| Ph.: (315)655-8710 | KCCSales@knowles.com