

1628868

https://www.phoenixcontact.com/pc/products/1628868

Please be informed that the data shown in this PDF document is generated from our online catalog. Please find the complete data in the user documentation. Our general terms of use for downloads are valid.



M23, Cable connector, series: M23 PRO, straight short, shielded: yes, ONECLICK fast locking system, No. of pos.: 4+3+PE, contact connection type: Pin, Crimp connection, cable diameter range: 9.5 mm ... 14.5 mm, Item is lead-free in accordance with RoHS II without Exemption 6c (Pb <0.1%)

### Your advantages

- · Solutions with cross-manufacturer compatibility for standard and fast locking systems
- · ONECLICK fast locking system with an optically, haptically, and acoustically clear locking position
- · Reliable under the harshest conditions: cable connectors with vibration brake
- · Modern, consistent design for highly convenient operation
- Easy, cost-effective cable assembly: uniform shielding of M17 to M40

### Commercial data

Item number	1628868
Packing unit	1 pc
Minimum order quantity	1 pc
Note	Made to order (non-returnable)
Product key	ABRBBB
Catalog page	Page 146 (C-2-2019)
GTIN	4055626617640
Weight per piece (including packing)	134.3 g
Weight per piece (excluding packing)	116.07 g
Customs tariff number	85366990
Country of origin	DE



1628868

https://www.phoenixcontact.com/pc/products/1628868

### Technical data

### Notes

General	Order crimp contacts 4 x Ø 1 mm, 4 x Ø 2 mm separately
General	Please observe the derating curve.
Safety note	
Safety note	WARNING: The connectors may not be plugged in or disconnected under load. Ignoring the warning or improper use may damage persons and/or property.
	<ul> <li>WARNING: Commission properly functioning products only.</li> <li>The products must be regularly inspected for damage.</li> <li>Decommission defective products immediately. Replace damaged products. Repairs are not possible.</li> </ul>
	<ul> <li>WARNING: Only electrically qualified personnel may install and operate the product. They must observe the following safety notes. The qualified personnel must be familiar with the basics of electrical engineering. They must be able to recognize and prevent danger. The relevant symbol on the packaging indicates that only personnel familiar with electrical engineering are allowed to install and operate the product.</li> </ul>
	The products are suitable for applications in plant, controller, and electrical device engineering.
	<ul> <li>When operating the connectors in outdoor applications, they must be separately protected against environmental influences.</li> </ul>
	Assembled products may not be manipulated or improperly opened.
	<ul> <li>Only use mating connectors that are specified in the technical data of the standards listed (e.g. the ones listed in the product accessories online at phoenixcontact.com/products).</li> </ul>
	<ul> <li>When using the product in direct connection with third-party manufacturers, the user is responsible.</li> </ul>
	<ul> <li>For operating voltages &gt; 50 V AC, conductive connector housings must be grounded</li> </ul>
	Ensure that the protective or functional ground has been properly connected.
	VDE 0100/1.97 § 411.1.3.2 and DIN EN 60 204/11.98 § 14.1.3 are applicable when combining several circuits in a cable and/or connector
	Only use tools recommended by Phoenix Contact
	<ul> <li>The installation notes/Design In documents online on the download page at phoenixcontact.com/products must be observed for this product.</li> </ul>
	<ul> <li>Operate the connector only when it is fully plugged in and interlocked.</li> </ul>
	<ul> <li>Ensure that when laying the cable, the tensile load on the connectors does not exceed the upper limit specified in the standards.</li> </ul>
	<ul> <li>Observe the minimum bending radius of the cable. Lay the cable without twisting it.</li> </ul>
	The connector warms up in normal operation. Depending on the ambient conditions, the surface of the connector can continue to



1628868

https://www.phoenixcontact.com/pc/products/1628868

	warm up. In this case, the user is responsible for posting
	warnings (e.g. DIN EN ISO 13732-1:2008-12).
oduct properties	
Product type	Circular connector (cable-side)
onnector	
Allicotor	
Insulating body	
Note	Order information: Order crimp contacts 4 x Ø 1 mm, 4 x Ø 2 mm separately
Insulation body material	PA 6.6
Insertion/withdrawal cycles	100
Connection method	Crimp connection
Contact switching type	Pin
Application	Power
Number of positions	8
Connection profile	4+3+PE
Contact diameter Power contacts	2 mm
Litz wire cross-section Power contacts min.	0.25 mm²
Litz wire cross-section Power contacts max.	4 mm²
Rated current Power contacts	30 A
Note	for max. connection cross section
Rated voltage	630 V
Rated surge voltage	6 kV
Overvoltage category	III
Degree of pollution	3
Contact diameter Signal contacts	1 mm
Litz wire cross-section Signal contacts min.	0.06 mm²
Litz wire cross-section Signal contacts max.	1 mm²
Nominal current per signal contact	9 A
Note	for max. connection cross section
Rated voltage Signal contact	250 V
Rated surge voltage	4 kV
Overvoltage category	III
Degree of pollution	3
Installation height	3000 m
Housing	
Housing material	GD-Zn
Type of locking	ONECLICK fast locking system
Pg screw connection	none
Degree of protection (plugged in)	IP66 / IP68 (2m / 24h) / IP69K



1628868

https://www.phoenixcontact.com/pc/products/1628868

Thread type	M23	
Seal		
External cable diameter	9.5 mm 14.5 mm	
Seal material	FKM	

### Environmental and real-life conditions

#### Ambient conditions

Ambient temperature (operation)	-40 °C 105 °C (see to derating)
Permanent temperature	125 °C (DIN EN 60512-9-2 / 1000 h)

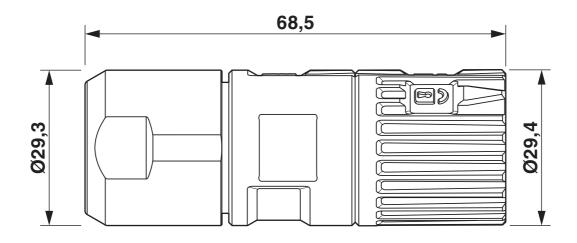


1628868

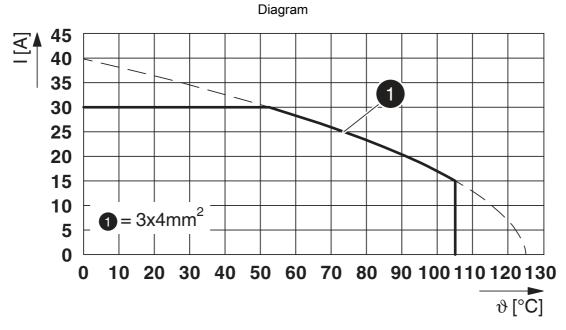
https://www.phoenixcontact.com/pc/products/1628868

### **Drawings**

### Dimensional drawing



Technical drawings can be found under Downloads

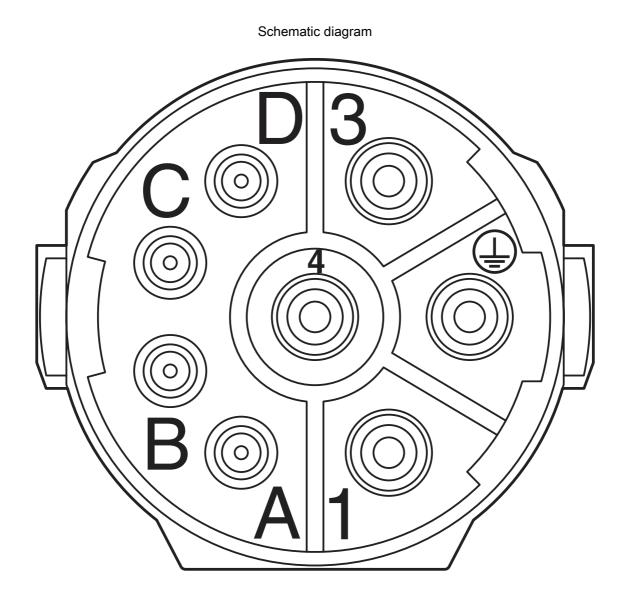


I = current strength, ϑ = ambient temperature, 3 x 30 A + 2 x 1 A constant



1628868

https://www.phoenixcontact.com/pc/products/1628868





1628868

https://www.phoenixcontact.com/pc/products/1628868

### **Approvals**

To download certificates, visit the product detail page: https://www.phoenixcontact.com/pc/products/1628868



**UL Listed** 

Approval ID: E468743-20190627



**cUL** Listed

Approval ID: E468743-20190627

cULus Listed



1628868

https://www.phoenixcontact.com/pc/products/1628868

### Classifications

UNSPSC 21.0

### **ECLASS**

27440102	
27440116	
27440116	
ETIM	
EC002635	

39121400



1628868

https://www.phoenixcontact.com/pc/products/1628868

## Environmental product compliance

China RoHS	Environmentally friendly use period: unlimited = EFUP-e
	No hazardous substances above threshold values



1628868

https://www.phoenixcontact.com/pc/products/1628868

### Accessories

SF-Z0028 - Torque screwdriver

1607456

https://www.phoenixcontact.com/pc/products/1607456



Torque screwdriver, series: RC

### SF-Z0027 - Hook wrench

1607455

https://www.phoenixcontact.com/pc/products/1607455



Hook wrench, series: RC



1628868

https://www.phoenixcontact.com/pc/products/1628868

#### SF-20KP011 - Crimp contact

1050147

https://www.phoenixcontact.com/pc/products/1050147



Crimp contact, Pin, turned, contact diameter: 2 mm, crimp range:  $0.25 \text{ mm}^2 \dots 1 \text{ mm}^2$ , Alternative product in accordance with RoHS II without Exemption 6c (Pb <0.1%) item no.: 1238179

#### SF-20KP012 - Crimp contact

1050205

https://www.phoenixcontact.com/pc/products/1050205



Crimp contact, Pin, turned, Single contact, contact diameter: 2 mm, crimp range:  $1.5~\text{mm}^2$  ...  $2.5~\text{mm}^2$ , Alternative product in accordance with RoHS II without Exemption 6c (Pb <0.1%) item no.: 1238179



1628868

https://www.phoenixcontact.com/pc/products/1628868

#### SF-20KP013 - Crimp contact

1050210

https://www.phoenixcontact.com/pc/products/1050210



Crimp contact, Pin, turned, Single contact, contact diameter: 2 mm, crimp range:  $2.5~\text{mm}^2~\dots~4~\text{mm}^2$ , Alternative product in accordance with RoHS II without Exemption 6c (Pb <0.1%) item no.: 1238180

#### ST-10KP010 - Crimp contact

1618255

https://www.phoenixcontact.com/pc/products/1618255



Crimp contact, Pin, turned, Single contact, contact diameter: 1 mm, crimp range:  $0.06~\text{mm}^2~\dots~0.25~\text{mm}^2$ , Alternative product in accordance with RoHS II without Exemption 6c (Pb <0.1%) item no.: 1243215



1628868

https://www.phoenixcontact.com/pc/products/1628868

### ST-10KP035 - Crimp contact

1618458

https://www.phoenixcontact.com/pc/products/1618458



Crimp contact, Pin, turned, contact diameter: 1 mm, crimp range:  $0.25~\text{mm}^2$  ... 1 mm $^2$ , Alternative product in accordance with RoHS II without Exemption 6c (Pb <0.1%) item no.: 1243215

### PROT-M23PRO-PW-IT-IP20 - Plastic protective cap

1055746

https://www.phoenixcontact.com/pc/products/1055746



Plastic protective cap, M23, degree of protection: IP20, series: M23 PRO Leistung



1628868

https://www.phoenixcontact.com/pc/products/1628868

### PROT-M23PRO-PW-IT-IP67 - Plastic protective cap

1055747

https://www.phoenixcontact.com/pc/products/1055747



Plastic protective cap, M23, degree of protection: IP67, series: M23 PRO Leistung

Phoenix Contact 2023 © - all rights reserved https://www.phoenixcontact.com

PHOENIX CONTACT GmbH & Co. KG Flachsmarktstraße 8 D-32825 Blomberg +49 (0) 5235-3 00 info@phoenixcontact.com