Technical Data Sheet



SPDT Ramses SMA 3GHz Failsafe 28Vdc Pins Terminals

PAGE 1/2 ISSUE 22-03-22 SERIE : SPDT PART NUMBER : R570313000

RF CHARACTERISTICS

Frequency range : 0 - 3 GHz Impedance : 50 Ohms

Frequency (GHz)	DC - 3
VSWR max	1.10
Insertion loss max	0.15 dB
Isolation min	80 dB
Average power (*)	240 W

ELECTRICAL CHARACTERISTICS

Actuator : FAILSAFE
Nominal current ** : 102 mA

Actuator voltage (Vcc) : 28V (24 to 30V)

Terminals : solder pins (250°C max. / 30 sec.)

MECHANICAL CHARACTERISTICS

Connectors : SMA female per MIL-C 39012

Life : 10 million cycles

Switching Time*** : < 10 msConstruction : Splashproof
Weight : < 45 g

ENVIRONMENTAL CHARACTERISTICS

Operating temperature range : -40°C to +85°C Storage temperature range : -55°C to +85°C

(* Average power at 25°C per RF Path)

(** At 25° C ±10%)

(*** Nominal voltage; 25° C)



This document contains proprietary information and such information shall not be disclosed to any third party for any purpose whatsoever or used for manufacturing purposes without prior written agreement from Radiall. The data defined in this document are given as an indication, in the effort to improve our products; we reserve the right to make any changes judged necessary.

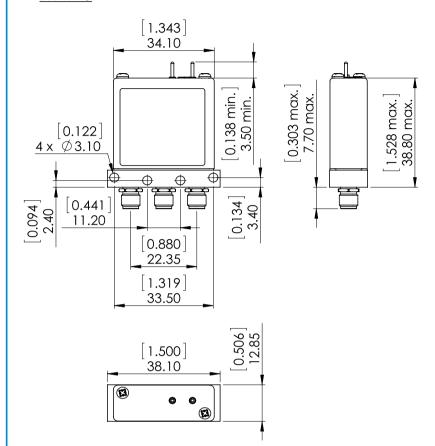
Technical Data Sheet

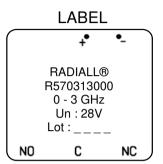


SPDT Ramses SMA 3GHz Failsafe 28Vdc Pins Terminals

PAGE 2/2 ISSUE 22-03-22 SERIE : SPDT PART NUMBER : R570313000

DRAWING

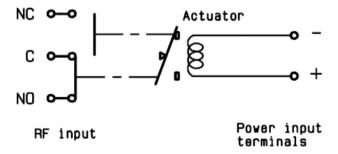




General tolerances: ±0,5 mm [0,02 in]

SCHEMATIC DIAGRAM

Position Energized:



Voltage	RF Continuity
De-energized	$C \leftrightarrow NC$
energized	$C \leftrightarrow NO$

This document contains proprietary information and such information shall not be disclosed to any third party for any purpose whatsoever or used for manufacturing purposes without prior written agreement from Radiall. The data defined in this document are given as an indication, in the effort to improve our products; we reserve the right to make any changes judged necessary.