

### **Features**

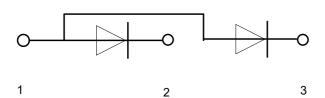
- Lead Free Finish/RoHS Compliant(Note 1) ("P" Suffix Designates Compliant. See Ordering Information)
- Heat Transfer Through Aluminum Oxide DBC Ceramic Isolated Metal Baseplate
- Blocking voltage:800 to 1800V
- · Glass passivated chip

# **Applications**

- Non-Controllable Rectifiers for AC/AC Converters
- Line Rectifiers for Transistorized AC Motor Controllers
- Field Supply for DC Motors

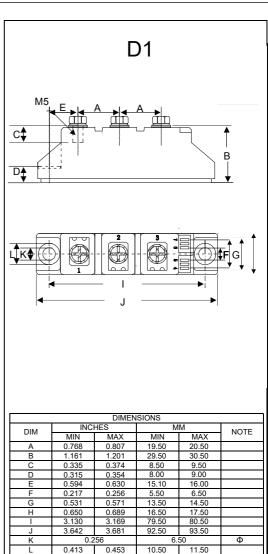
MCC Part Number	$V_{RRM}$	$V_{RSM}$
MD70A08D1	800V	900V
MD70A12D1	1200V	1300V
MD70A16D1	1600V	1700V
MD70A18D1	1800V	1900V





Note:1. High Temperature Solder Exemptions Applied, See EU Directive Annex 7a.

# **70 Amp GLASS PASSIVATED RECTIFIER DIODE MODULES** 800~1800 Volts





Symbol	Conditions	Values	Units
IFAV	Single phase ,half wave 180° conduction Tc=102℃	70	Α
IFSM	t=10mS Tvj =45℃	1400	А
i <sup>2</sup> t	t=10mS Tvj =45℃	9800	A <sup>2</sup> s
Visol	a.c.50HZ;r.m.s.;1min	3000	V
Tvj		-40 to 150	$^{\circ}$ C
Tstg		-40 to 125	$^{\circ}$ C
Mt	To terminals(M5)	3±15%	Nm
Ms	To heatsink(M6)	5±15%	Nm
Weight	Module (Approximately)	100	g

# **Thermal Characteristics**

Symbol	Conditions	Values	Units
Rth(j-c)	Per diode	0.51	°C/W
Rth(c-s)	Module	0.1	°C/W

# **Electrical Characteristics**

Symbol	Symbol Conditions	Values			Units
Symbol		Min.	Тур.	Max.	Ullits
VFM	T=25°C IF =200A	_	1.20	1.30	V
IRD	Tvj=150°C VRD=VRRM	_	_	5	mA

Rev.3-1-12212021 2/4 MCCSEMI.COM



# Prenformance Curvess

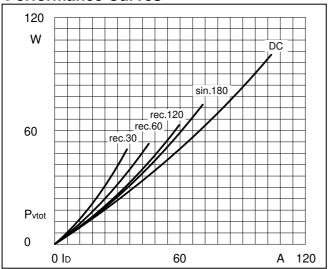


Fig1. Power dissipation

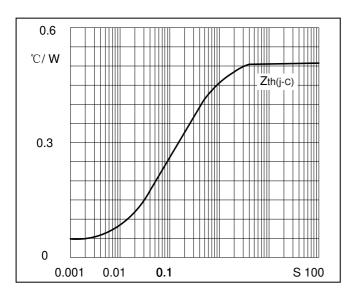


Fig3. Transient thermal impedance

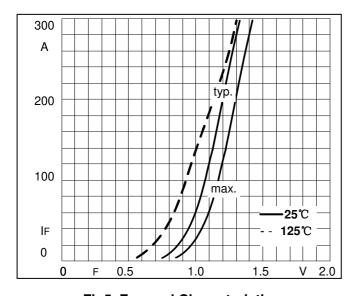
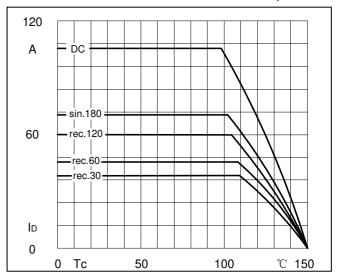


Fig5. Forward Characteristics

# **Micro Commercial Components**



**Fig2.Forward Current Derating Curve** 

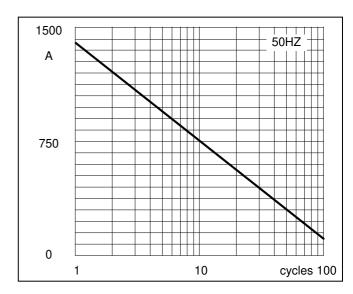


Fig4. Max Non-Repetitive Forward Surge Current



### **Ordering Information**

Device	Packing
Part Number-BP	Bulk: 10PCS/BOX;100PCS/CTN

### \*\*\*IMPORTANT NOTICE\*\*\*

**Micro Commercial Components Corp.** reserves the right to make changes without further notice to any product herein to make corrections, modifications, enhancements, improvements, or other changes. **Micro Commercial Components Corp**. does not assume any liability arising out of the application or use of any product described herein; neither does it convey any license under its patent rights, nor the rights of others. The user of products in such applications shall assume all risks of such use and will agree to hold **Micro Commercial Components Corp**, and all the companies whose products are represented on our website, harmless against all damages.

#### \*\*\*LIFE SUPPORT\*\*\*

MCC's products are not authorized for use as critical components in life support devices or systems without the express written approval of Micro Commercial Components Corporation.

### \*\*\*CUSTOMER AWARENESS\*\*\*

Counterfeiting of semiconductor parts is a growing problem in the industry. Micro Commercial Components (MCC) is taking strong measures to protect ourselves and our customers from the proliferation of counterfeit parts. MCC strongly encourages customers to purchase MCC parts either directly from MCC or from Authorized MCC Distributors who are listed by country on our web page cited below. Products customers buy either from MCC directly or from Authorized MCC Distributors are genuine parts, have full traceability, meet MCC's quality standards for handling and storage. MCC will not provide any warranty coverage or other assistance for parts bought from Unauthorized Sources. MCC is committed to combat this global problem and encourage our customers to do their part in stopping this practice by buying direct or from authorized distributors.

Rev.3-1-12212021 4/4 MCCSEMI.COM